

SENS.US® ILLUMYNA SCALP

TECH GUIDE



The new Illumyna Scalp line cares for scalp and hair with products whose formulas boast up to 95% natural ingredients* and plant extracts and up to 98% biodegradability*.

Thanks to advanced technologies, it offers a scalp product capable of ensuring **high performance** while fully respecting the **wellbeing of the person and the earth** that hosts us.

*NATURALNESS: according to ISO 16128 BIODEGRADABILITY: according to OECD 301



* FOR HEALTHY MOISTURISES, **AND STRONG** HAIR

starting with the scalp

Illumyna Scalp comes from a wonderful land, Tuscany, whose fruits give life to a line created and designed for the well-being of our scalp.

Because it is from a healthy scalp that we have healthy and strong lengths, and it is from high quality products that we achieve healthy hair.

A line born from an extraordinary fruit, the grape, which is able to fight free radicals thanks to its powerful natural qualities.

CLEANSES AND PROTECTS.

The importance of scalp health

Like the skin, the scalp also ages with time and can be affected or damaged by lifestyle and environmental aggressors.

The skin needs care and pampering to maintain its optimal state but above all to grow strong, shiny and healthy hair.

A state of stress and a weakened scalp can in fact cause dry, brittle and thinning hair that lacks lustre and is prone to breakage.

Keeping the scalp moisturised is a key factor and the first thing to do is to promote cell oxygenation, slowing hair loss, facilitating hair regrowth and counteracting excessive sebum formation.







Transversal detoxifying and moisturising treatment suitable for all scalp anomalies.

Transversal detoxifying and moisturising treatment suitable for all scalp anomalies.



Revitalizing
CLEANSER

1000ml - 33.81 fl.oz.
250ml - 8.45 fl.oz.

Revitalizing
MAINTENANCE LOTION

125ml - 4.22 fl.oz.

Revitalizing
INTENSE LOTION

12x10ml - 0.338 fl.oz.

The strengthening and energising line designed to give body and fullness to thin and weakened hair.

Thanks to its technology based on Tuscan Grapes (Vitis Vinifera), Rosemary and hydrolyzed proteins it is able to invigorate the scalp and give thickness and strength to the hair, its stimulating properties help to slow down hair loss. For fragile hair prone to thinning. By using the treatment regularly, hair will be visibly fuller and healthier.

The strengthening and energizing line designed to give body and fullness to thin and weakened hair.

Thanks to its technology based on Tuscan Grapes (Vitis Vinifera), Rosemary and hydrolyzed proteins it is able to invigorate the scalp and give thickness and strength to the hair, its stimulating properties help to slow down hair loss and accelerate the process of regrowth. Ideal for fragile hair prone to hair loss. Using the treatment regularly, the hair will be visibly fuller and healthier.



Sebum regulator and purifying line dedicated to effectively counteract the overproduction of sebum, ideal for oily scalp and heavy hair.

Purifies from impurities, restores the perfect balance of scalp and hair and promotes the maintenance of a healthy scalp.

Sebum regulator and purifying line dedicated to effectively counteract the overproduction of sebum, ideal for oily scalp and heavy hair.

Purifies from impurities, restores the perfect balance of scalp and hair and promotes the maintenance of a healthy scalp.

The soothing and emollient line ideal for normalizing sensitized, reddened and dehydrated scalp.

Its formulation is enriched by the precious mix of Cardiospermum, Echium and sunflower oil which are active ingredients known for their soothing properties that counteract inflammation and itching. The extracts of Tuscan Grapes (Vitis Vinifera), Aloe vera and Fermented Oats give relief to the skin, helping to normalise redness and irritation problems.

Soothing
CLEANSER

1000ml - 33.81 fl.oz.
250ml - 8.45 fl.oz.

Soothing
LOTION

125ml - 4.22 fl.oz.

The soothing and emollient line ideal for normalizing sensitized, reddened and dehydrated scalp.

Its formulation is enriched by the precious mix of Cardiospermum, Echium and sunflower oil which are active ingredients known for their soothing properties that counteract inflammation and itching. The extracts of Tuscan Grapes (Vitis Vinifera), Aloe vera and Fermented Oats give relief to the skin, helping to normalise redness and irritation problems.

sens.ùs

7

HOW THE LINE IS COMPOSED



PRE SHAMPOO

Preparing the scalp for Illumyna Scalp treatments is the basis for excellent results. The two pre-shampoos are the opening for full and intensive services. They prepare the scalp for the next steps to optimise results.

PRE CLEANSER

Shampoo

Illumyna Scalp shampoos are aimed at the cleansing and treatment of the scalp, as opposed to the various needs for hair types (coloured, sensitised, etc.). The three shampoos effectively treat the various anomalies by assisting the normalising action of the scalp.



CLEANSER



Lotion

The final phase of the Illumyna Scalp treatments consists of three lotions, two for hair loss and one for problems involving dehydration and sensitivity

LOTION

COMPLETE TREATMENT RITUAL FOR **SENSITIVE SKIN**

At the salon, prepare the client for

In a bowl, add 20-25 g of Sens.ùs Illumyna **Detox-Hydra PRE CLEANSER.**



Massage gently in rotating movements to evenly distribute Sens.ùs Illumyna Scalp Detox-Hydra PRE CLEANSER.



After the application time has elapsed, have the client sit down to wash, release the hair from the turban and, adding water as needed, massage in until the Sens.ùs Illumyna Scalp **Detox-Hydra PRE CLEANSER** is completely rinsed out.

After rinsing the Sens.ùs Illumyna Scalp Detox-Hydra PRE CLEANSER pour 10-15 ml of Sens.

ùs Illumyna Scalp Soothing CLEANSER in a nozzle applicator.

CLEANSING



5/10 min.

Use the nozzle of the applicator to separate and apply Sens.ùs Illumyna Scalp Soothing CLEANSER directly on the scalp.

After application, massage gently with rotating movements to evenly distribute the Sens. ùs Illumyna Scalp Soothing CLEANSER and create a pleasant lather.





N.B. Sens.ùs Illumyna Scalp Soothing CLEANSER is a cleansing treatment for scalp abnormalities. It is not necessary to massage the lengths and ends, but it is sufficient to gently glide the lather created by massaging into the scalp. If more cleansing of the lengths and ends is needed, it is possible to apply the most suitable ILLUMYNA SHAMPOO for the hair type to the lengths and ends while applying Sens.ùs Illumyna Scalp Soothing CLEANSER.

If necessary, especially when treating long hair, after patting the hair dry, apply the most suitable ILLUMYNA TREATMENT to the hair, leaving it on as described in the Illumyna services, then rinse thoroughly.



Pat the hair, wrap it in a turban and seat the client at the workstation.

Release the hair from the turban and comb through the hair, bringing the hair towards the back. Using the drop applicator, distribute Sens.ùs Illumyna Scalp Soothing LOTION directly onto the scalp, then, with a gentle massage, distribute the product evenly. Do not rinse.



If necessary, apply the ELIXIR LEAVE-IN ILLUMYNA best suited to the hair. Style as desired.

PREPARATION



20-25 g

RINSE

5/10 min




leave-in

10-15 ml

Soothing

CLEANSER

RINSE



suited to the hair

SCALP TREATMENT

Soothing

Lotion

Distribute gently

with massage

DO NOT RINSE







If necessary, apply the most suitable ELIXIR LEAVE-IN ILLUMYNA for the

hair

Style as desired

sens.ùs ILLUMYNASCALP

COMPLETE HAIR LOSS TREATMENT **RITUAL - INTENSIVE**

At the salon, prepare the client for treatment.

In a bowl, add 20-25 g of Sens.ùs Illumyna Detox-Hvdra PRE CLEANSER.

Tracing sections with a comb, apply Sens.ùs Illumyna Scalp Detox-Hydra PRE CLEANSER generously to the scalp with a brush.

Massage gently with rotating movements to evenly distribute Sens.ùs Illumyna Scalp Detox-Hydra PRE CLEANSER , slightly intensifying the massage in the final phase.



After the application time has elapsed, have the client sit down to wash, release the hair from the turban and, adding water as needed, massage in until the Sens.ùs Illumyna Scalp **Detox-Hydra PRE CLEANSER** is completely rinsed out.





min.

Use the nozzle of the applicator to separate and apply Sens.ùs Illumyna Scalp Revitalising CLEANSER directly on the scalp.

After application, massage gently with rotating movements to evenly distribute Sens. ùs Illumyna Scalp Revitalising CLEANSER and create a pleasant lather. Leave on for 5 minutes, then rinse.



5 min.

N.B. Sens.ùs Illumyna Scalp Revitalising CLEANSER is a cleansing treatment for scalp abnormalities. It is not necessary to massage the lengths and ends, but it is sufficient to gently rub the lather created by massaging into the scalp. If more cleansing of the lengths and ends is required, the most suitable ILLUMYNA SHAMPOO for the hair type can be applied to these while applying Sens.ùs Illumyna Scalp **Revitalising CLEANSER**.

If necessary, especially when treating long hair, after patting the hair dry, apply the most suitable ILLUMYNA TREATMENT to the hair, leaving it on as described in the Illumvna services, then rinse thoroughly.

Pat the hair, wrap it in a turban and seat the client at the workstation.

Release the hair from the turban and comb through the hair, bringing the hair towards the back. Using the drop applicator, distribute Sens.ùs Illumyna Scalp Revitalising INTENSE LOTION directly onto the scalp, then, with a light massage, distribute the product evenly. Do not rinse.

If necessary, apply the ELIXIR LEAVE-IN ILLUMYNA best suited to the hair. Style as desired.

COMPLETE HAIR LOSS TREATMENT RITUAL - MAINTENANCE

At the salon, prepare the client for treatment.

In a bowl, add 20-25 g of Sens.ùs Illumyna Detox-Hydra PRE CLEANSER.



Massage gently with rotating movements to evenly distribute Sens.ùs Illumyna Scalp Detox-Hydra PRE CLEANSER, slightly intensifying the massage in the final phase.



After the application time has elapsed, have the client sit down to wash, release the hair from the turban and, adding water as needed. massage in until the Sens.ùs Illumyna Scalp **Detox-Hydra PRE CLEANSER** is completely rinsed out.





5/10

min.

Use the nozzle of the applicator to separate and apply Sens.ùs Illumyna Scalp Revitalising CLEANSER directly onto the scalp.

After application, massage gently with rotating movements to evenly distribute Sens. ùs Illumyna Scalp Revitalising CLEANSER and create a pleasant lather. Leave on for 5 minutes, then rinse.





N.B. Sens.ùs Illumyna Scalp Revitalising CLEANSER is a cleansing treatment for scalp abnormalities. It is not necessary to massage the lengths and ends, but it is sufficient to gently rub the lather created by massaging into the scalp. If more cleansing of the lengths and ends is required, the most suitable ILLUMYNA SHAMPOO for the hair type can be applied to these while applying Sens.ùs Illumyna Scalp Revitalising CLEANSER.

If necessary, especially when treating long hair, after patting the hair dry, apply the most suitable ILLUMYNA TREATMENT to the hair, leaving it on as described in the Illumyna services, then rinse thoroughly.



Release the hair from the turban and comb through the hair, bringing the hair towards the back. Using the drop applicator, distribute Sens.ùs Illumyna Scalp Revitalising MAINTENANCE LOTION by gently massaging in for 2-3 minutes. Do not rinse.



2/3 min.

If necessary, apply the ELIXIR LEAVE-IN ILLUMYNA best suited to the hair. Style as desired.

PREPARATION



20-25 g



RINSE

CLEANSING



10-15 ml Revitalizing **CLEANSER**



RINSE





SCALP TREATMENT







Revitalizing

INTENSE LOTION

If necessary, apply the most suitable FLIXIR LEAVE-IN ILLUMYNA for the hair



Style as desired

PREPARATION



20-25 g



RINSE RINSE

CLEANSING


Revitalizing

CLEANSER

5 min. leave-i

leave-in





SCALP TREATMENT



MAINTENANCE LOTION



DO NOT RINSE



If necessary, apply

the most suitable

FLIXIR LEAVE-IN

ILLUMYNA for the

hair



Style as desired

sens.ùs 10 ILLUMYNASCALP

COMPLETE SEBUM TREATMENT RITUAL

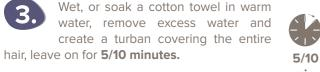
At the salon, prepare the client for

In a bowl, add 20-25 g of Sens.ùs Illumyna **Balancing PRE CLEANSER.**



a brush.

Massage gently with rotating movements to evenly distribute Sens.ùs Illumyna Scalp Balancing PRE CLEANSER, slightly intensifying the massage in the final phase.



After the application time has elapsed, have the client sit down to wash, release the hair from the turban and, adding water as needed, massage in until the Sens.ùs Illumyna Scalp Balancing PRE CLEANSER is completely rinsed out.





min.

If necessary, apply the ELIXIR LEAVE-IN ILLUMYNA best suited to



After application, massage gently with rotating movements to evenly distribute Sens. ùs Illumyna Scalp Balancing CLEANSER and create a pleasant lather. Leave on for 5 minutes, then rinse.





5 min.

N.B. Sens.ùs Illumyna Balancing CLEANSER is a cleansing treatment for scalp abnormalities. It is not necessary to massage the lengths and ends, but it is sufficient to gently glide the lather created by massaging into the scalp. If more cleansing of the lengths and ends is needed, it is possible to apply the most suitable ILLUMYNA SHAMPOO for the hair type to the lengths and ends while applying Sens.ùs Illumyna Scalp Balancing CLEANSER.

If necessary, especially when treating long hair, after patting the hair dry, apply the most suitable ILLUMYNA TREATMENT to the hair, leaving it on as described in the Illumyna services, then rinse thoroughly.



Without other skin problems proceed without the use of lotions.

Pat the hair, wrap it in a turban and seat the client at the workstation.

Release the hair from the turban and comb through the hair, bringing the hair towards the back.



the hair. Style as desired.

BASIC SENSITIVE SCALP TREATMENT RITUAL

Pat the hair, wrap it in a turban and seat the customer at the workstation.

Release the hair from the turban and comb through the hair, bringing the hair towards the back. Using the drop applicator, distribute Sens.ùs Illumyna Scalp Soothing LOTION directly onto the scalp, then, with a gentle massage, distribute the product evenly.



Do not rinse.

If necessary, apply the ELIXIR LEAVE-IN ILLUMYNA best suited to the hair. Style as desired.

CLEANSING

Wet the entire hair.

nozzle applicator.

directly onto the scalp.

Scalp Soothing CLEANSER.

Illumyna services, then rinse thoroughly.

lather.

of water.

Add 10-15 ml of Sens.ùs Illumyna

Scalp Soothing CLEANSER into a

Use the nozzle of the applicator

to separate and apply Sens.ùs

Illumyna Scalp Soothing CLEANSER

After application, massage gently

with rotating movements to evenly

distribute the Sens.ùs Illumyna Scalp

Leave on for 5 minutes, then rinse with plenty **5 min.**

N.B. Sens.ùs Illumyna Scalp Soothing CLEANSER is a cleansing treatment for scalp

abnormalities. It is not necessary to massage the lengths and ends, but it is sufficient

to gently glide the lather created by massaging into the scalp. If more cleansing of the lengths and ends is needed, it is possible to apply the most suitable ILLUMYNA

SHAMPOO for the hair type to the lengths and ends while applying Sens.ùs Illumyna

If necessary, especially when treating long hair, after patting the hair dry, apply the

most suitable ILLUMYNA TREATMENT to the hair, leaving it on as described in the

Soothing CLEANSER and create a pleasant



10-15 ml

Soothing

CLEANSER

RINSE

5 min.

leave-in





if necessary.

apply the

ILLUMYNA

treatment best

suited to the hair

SCALP TREATMENT



Soothing

Lotion

Distribute gently

with massage

DO NOT RINSE

If necessary, apply

the most suitable

ELIXIR LEAVE-IN

ILLUMYNA for the

hair





Style as

PREPARATION CLEANSING



20-25 g

Balancing

PRE CLEANSER

RINSE

sens.ùs

5/10 min.

leave-in

10-15 ml Balancing **CLEANSER**



5 min. leave-in

RINSE









12



If necessary, apply the most suitable ELIXIR LEAVE-IN ILLUMYNA for the hair



Style as desired

ILLUMYNASCALP

BASIC HAIR LOSS TREATMENT RITUAL - INTENSIVE

Pat the hair, wrap it in a turban and

seat the customer at the workstation.

5 min.

Wet the entire hair. Pour 10-15 ml of Sens.ùs Illumyna Scalp Revitalising CLEANSER into a nozzle applicator.



Use the nozzle of the applicator to separate and apply

Sens.ùs Illumyna Scalp Revitalising **CLEANSER** directly onto the scalp.



Revitalising CLEANSER and create a pleasant lather.



Leave on for 5 minutes, then rinse with plenty **5 min.** of water.

N.B. Sens.ùs Illumyna Scalp Revitalising CLEANSER is a cleansing treatment for scalp abnormalities. It is not necessary to massage the lengths and ends, but it is sufficient to gently rub the lather created by massaging into the scalp. If more cleansing of the lengths and ends is required, the most suitable ILLUMYNA SHAMPOO for the hair type can be applied to these while applying Sens.ùs Illumyna Scalp Revitalising CLEANSER.

If necessary, especially when treating long hair, after patting the hair dry, apply the most suitable ILLUMYNA TREATMENT to the hair, leaving it on as described in the Illumyna services, then rinse thoroughly.



Release the hair from the turban and comb through the hair, bringing the hair towards the back. Using the nozzle of the ampoule to dispense Sens.ùs Illumyna Scalp Revitalising **INTENSE LOTION** directly onto the scalp by massaging

gently for 4-5 minutes.



If necessary, apply the ELIXIR LEAVE-IN ILLUMYNA best suited to the hair. Style as desired.

BASIC HAIR LOSS TREATMENT RITUAL - 1 MAINTENANCE

entire Pour 10-15 ml of Sens.ùs Illumyna Scalp Revitalising CLEANSER into a nozzle applicator.



Pat the hair, wrap it in a turban and seat the customer at the workstation. Release the hair from the turban and comb



Use the nozzle of the applicator separate and Sens.ùs Illumyna Scalp Revitalising **CLEANSER** directly onto the scalp.



Do not rinse.

in for 2-3 minutes.



After application, massage gently with rotating movements to evenly distribute the Sens.ùs Illumyna Scalp

Soothing CLEANSER

and create a pleasant lather.



Leave on for 5 minutes, then rinse with plenty 5 min. of water.

N.B. Sens.ùs Illumyna Scalp Revitalising CLEANSER is a cleansing treatment for scalp abnormalities. It is not necessary to massage the lengths and ends, but it is sufficient to gently rub the lather created by massaging into the scalp. If more cleansing of the lengths and ends is required, the most suitable ILLUMYNA SHAMPOO for the hair type can be applied to these while applying Sens.ùs Illumyna Scalp Revitalising CLEANSER.

If necessary, especially when treating long hair, after patting the hair dry, apply the most suitable ILLUMYNA TREATMENT to the hair, leaving it on as described in the Illumyna services, then rinse thoroughly.

If necessary, apply the ELIXIR LEAVE-IN ILLUMYNA best suited to the hair. Style as desired.

CLEANSING



10-15 ml Revitalizing CLEANSER

5 min. leave-in

RINSE



if necessary. apply the ILLUMYNA treatment best suited to the hair

SCALP TREATMENT



Revitalizing INTENSE LOTION



DO NOT RINSE





hair



If necessary, apply the most suitable ELIXIR LEAVE-IN ILLUMYNA for the

Style as





10-15 ml Revitalizing **CLEANSER**



RINSE

apply the ILLUMYNA treatment best suited to the hair

if necessary,

SCALP TREATMENT



Revitalizing MAINTENANCE



DO NOT RINSE





If necessary, apply

the most suitable

ELIXIR LEAVE-IN

ILLUMYNA for the

hair

Style as desired

sens.ùs ILLUMYNASCALP

BASIC HAIR LOSS TREATMENT RITUAL - INTENSIVE

1.

Add 10-15 ml of Sens.ùs Illumyna Scalp **Balancing CLEANSER** into a nozzle applicator.



Use the nozzle of the applicator to separate and apply Sens.ùs Illumyna Scalp **Balancing CLEANSER** directly onto the scalp.



After application, massage gently with rotating movements to evenly distribute the Sens.ùs Illumyna Scalp

Balancing CLEANSER and create a pleasant lather.



Leave on for 5 minutes, then rinse with plenty **5 min.** of water.

N.B. Sens.ùs Illumyna **Balancing CLEANSER** is a cleansing treatment for scalp abnormalities. It is not necessary to massage the lengths and ends, but it is sufficient to gently glide the lather created by massaging into the scalp. If more cleansing of the lengths and ends is needed, it is possible to apply the most suitable ILLUMYNA SHAMPOO for the hair type to the lengths and ends while applying Sens.ùs Illumyna Scalp **Balancing CLEANSER**.

If necessary, especially when treating long hair, after patting the hair dry, apply the most suitable ILLUMYNA TREATMENT to the hair, leaving it on as described in the Illumyna services, then rinse thoroughly.



Pat the hair, wrap it in a turban and seat the customer at the workstation.

Release the hair from the turban and comb through the hair, bringing the hair towards the back. Using the nozzle of the ampoule to dispense Sens.ùs Illumyna Scalp Revitalising INTENSE LOTION directly onto the scalp by massaging gently for 4-5 minutes.

Do not rinse.

If necessary, apply the ELIXIR LEAVE-IN ILLUMYNA best suited to the hair. Style as desired.

5 min.

CLEANSING



10-15 ml Balancing CLEANSER

5 min. leave-in

RINSE

LENGTH AND ENDS REATMENT*



*Sens.ùs Illumyr

if necessary, apply the ILLUMYNA treatment best suited to the hair LENGTH AND ENDS REATMENT*



*Sens.ùs Illumyna

If necessary, apply the most suitable ELIXIR LEAVE-IN ILLUMYNA for the hair STYLING AND



**Sens.ùs T@B>ù

Style as desired

ADVICE ON THE USE OF RITUALS •

COMPLETE/BASIC SOOTHING TREATMENT RITUAL SENSITIVE SCALP

The ritual treatment of sensitive scalp can be carried out as a prevention of the abnormality, or as a treatment to re-establish a correct skin balance for those who already have sensitivity.

A minimum period of **4 consecutive weeks** of treatment **twice a week** is recommended in order to stabilise any abnormalities present and then continue **4 weeks** by applying the lotion **once a week** to maintain skin balance.

Although the best effect of **Soothing** lotion is obtained after preparing the scalp with precleanser and cleanser, the lotion can also be applied as needed, even on dry hair, with a light massage to soothe any discomfort.



INTENSIVE REVITALIZING TREATMENT RITUAL/ HAIR LOSS TREATMENT

The **REVITALIZING INTENSIVE** treatment ritual can be carried out as a prevention of the abnormality, or as a treatment for those who show thinning or local hair loss.

For effective treatment where the abnormality is already present, a minimum period of 4 consecutive weeks of intensive treatment twice a week (8 ampoules) followed by a further 4 weeks of intensive treatment once a week (4 ampoules) is recommended

For a preventive treatment, a minimum period of **12 consecutive weeks** of intensive treatment **once a week (12 ampoules)** is recommended during the periods of the most important seasonal changes (autumn and spring), starting at least **2 weeks before the seasonal change.**

Although the best effect of **REVITALISING INTENSE LOTION** is obtained after preparing the scalp with **PRE CLE**ANSER and **CLEANSER**, the lotion can also be applied to dry hair, with a light massage for about 5 minutes to distribute the lotion and stimulate the scalp's microcirculation







ADVICE ON THE USE OF RITUALS

REVITALISING TREATMENT RITUAL COMPLETE/BASIC MAINTENANCE HAIR LOSS

The **REVITALIZING MAINTENANCE** treatment ritual is recommended as a continuation of the intensive treatment for those who show thinning or local hair loss. For maintenance of skin balance after the intensive treatment, a **12-week** period of use is recommended at **twice a week**.

Although the best effect of **REVITALISING MAINTENANCE LO**TION is obtained after preparing the scalp with **PRE** CLEANSER and **CLEANSER**, the lotion can also be applied to dry hair, with a light massage of about 2/3 minutes to distribute the lotion and stimulate the scalp's microcirculation.



2 times a week

COMPLETE/BASIC BALANCING TREATMENT RITUAL SEBUM

The **BALANCING** treatment ritual is recommended as a treatment for those with persistent or temporary excess sebum problems to restore the necessary skin balance

Constant use of the treatment for the most intense cases or a **minimum** period of **4** consecutive **weeks** of treatment is recommended in order to stabilise any temporary abnormality.











@sens.ùs @sensus_hairlovers

www.ilovesensus.it



G&P COSMETICS SRL via Lorenzo Mascheroni, 27 - 20145 - MillANO (MI) - ilovesensus.it UK RP - Passion4hair Ltd., 41 Queen St, CO1 2PQ

REV.00 03/23